

NWECS Late Life & Decommissioning – Market Update Q2 2018

Decom North Sea Bitesize Event - public presentation; member only download

Sources:

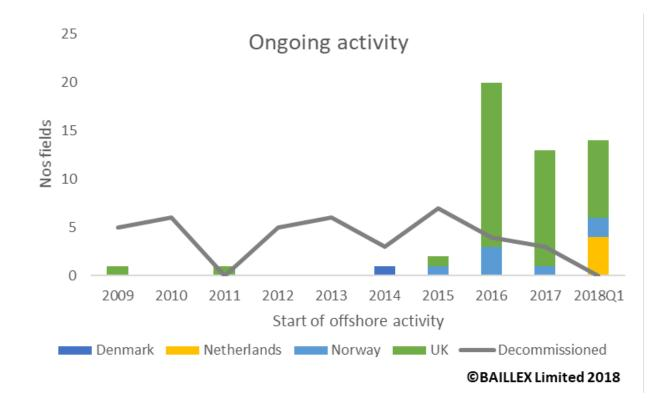
NWECS Decommissioning Projects Assessment [detailed projects list] NWECS Decommissioning Market Assessment Report [annual report]

All data & information © Baillex Limited 2018

Market dynamics – <u>current activity</u>



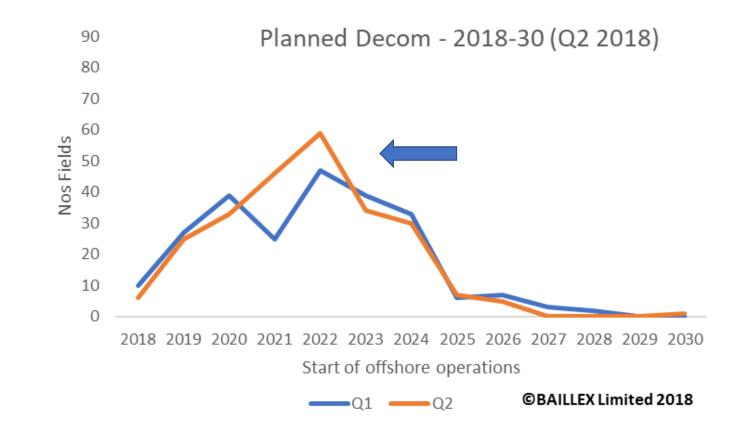
- Increase in ongoing decom projects across Europe now up to 53 fields; 14 started offshore ops in 2018 Q1
 - Largest quarterly increase in the last decade
 - x13 projects started decommissioning in 2017
 - x20 projects assessed for 2018 start, growing to x25 (2019) and 33 (2020)
 - An increasing number of projects are starting substantive offshore activities pre-CoP.



Market dynamics – <u>current activity</u>



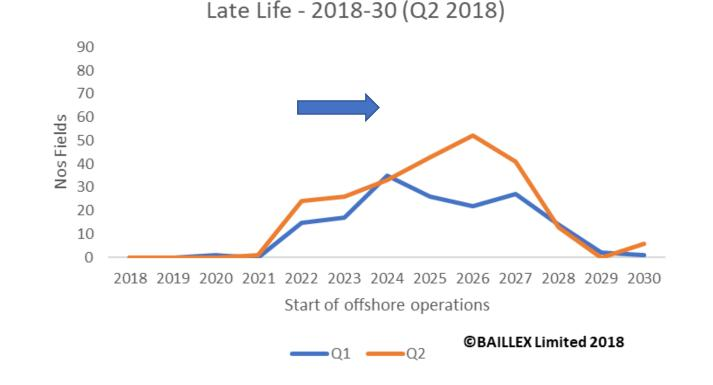
- Planned decommissioning projects through to 2022/3 are firming up in status and dates;
 - Some dates are even being brought forward
 - Many are connected with other infrastructure undergoing decommissioning, so have little option
 - Dates and status are more increasingly robust through to 2022/3



Market dynamics – looking forward

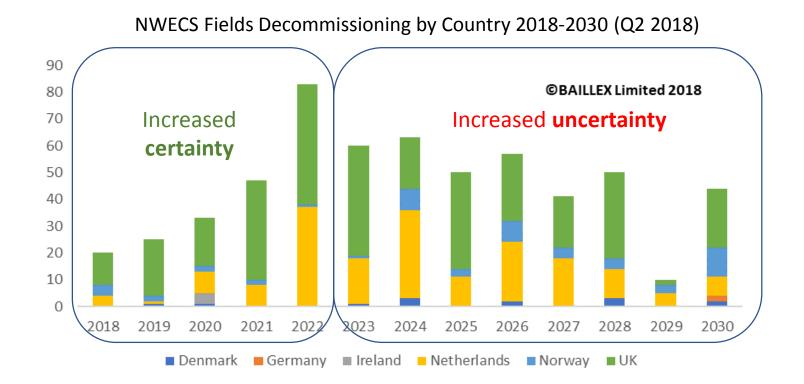


- Late Life fields are benefiting from improving economics with the sustained reduction in the cost base, technological developments and higher oil prices,
 - these continue to slide to the right





- Therefore greater certainty on status and dates with the 'core' planned decommissioning activity (246 fields)
- Increasing uncertainty on timing with late life (299 fields) and future decom (84 fields) activity





• NWECS Decommissioning Projects Assessment

• Detailed list of all late-life & decom fields across NWECS; subscription with quarterly updates

• NWECS Decommissioning Market Assessment Report

• Annual assessment of activity, underlying trends & drivers

Discounts for Decom North Sea members

www.Baillex.com